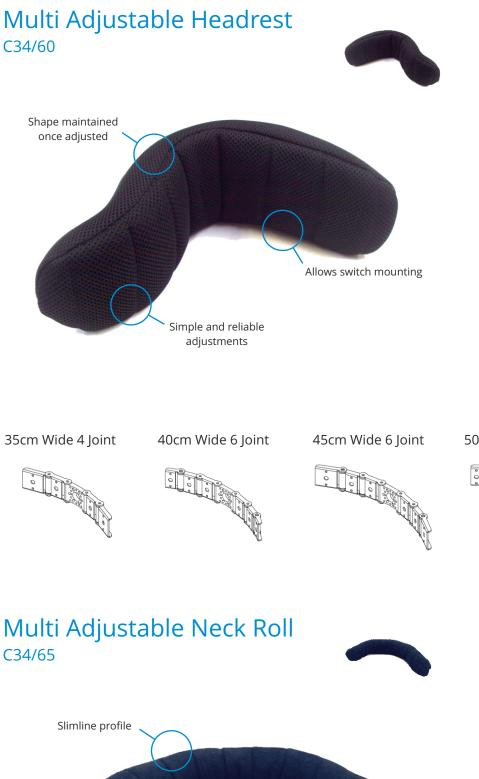
## HEADS UP



# Headrest Selection Guide 2016



### Multi Adjustable



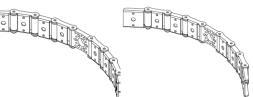
Easily removable covers

The modular construction of this headrest allows client-specific profiles to be formed quickly and easily. A durable aluminium base ensures the shape will be retained even with heavy use. A multi-layer laminated foam pad with Velcro receptive fabric can be easily repositioned as the headrest is adjusted.

Part No.	Description	Width	Height	
C34/60R	35cm 4 Joint	35cm	10cm	
C34/60S	40cm 6 Joint	40cm	10cm	
C34/60T	45cm 6 Joint	45cm	10cm	
C34/60U	50cm 8 Joint	50cm	10cm	
C34/60V	55cm 8 Joint	55cm	10cm	

#### 50cm Wide 8 Joint

55cm Wide 8 Joint



The new multi adjustable Neck Roll is designed to provide the same extensive adjustability of the Multi Adjustable headrest, but in a more compact size. The simplicity and reliability of the adjustment is unrivalled, and ensures complex shapes are retained consistently. A wide range of options are available to suit all head support needs.

Part No.	Description	Width	Height
C34/65R	35cm 4 Joint	35cm	5cm
C34/65S	40cm 6 Joint	40cm	5cm
C34/65T	45cm 6 Joint	45cm	5cm
C34/65U	50cm 8 Joint	50cm	5cm
C34/65V	55cm 8 Joint	55cm	5cm

Can be set symmetrically or asymmetrically

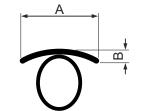
#### **Ordering Information**

## Shallow Curved Headrest C34/10



This simple, gently curving profile meets most basic head support needs. The quilted headrest provides improved comfort. Available in a range of sizes.

Description	А	В	Height
Small	21cm	6.5cm	9cm
Medium	26cm	7cm	11cm
Large	30cm	7cm	11cm
Extra Large	34cm	7.5cm	14cm



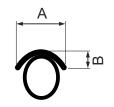
## Winged Curved

Curved Headrest C34/20



When a deeper curve is required to provide some lateral head guidance, a curved headrest can be ideal. Simple construction provides strength and durability.

Description	А	В	Height
Small	17.5cm	6.5cm	8cm
Medium	20cm	7cm	12.5cm
Large	23.5cm	8cm	15cm
Extra Large	25.5cm	8cm	15cm



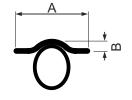
## Soft Winged Curved





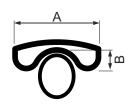
Side wings on the winged curved headrest prevent head movement behind the edges of the headrest in additional to the lateral support provided by the curve.

Description	А	В	Height
Small	31cm	6.5cm	8cm
Medium	33.5cm	6.5cm	10cm
Large	36.5cm	8cm	10cm
Extra Large	40cm	8cm	12cm



Increased depth on foam gives a softer supporting surface than the normal wing curved headrest, combined with an extra strong construction.


Description	А	В	Height
Small	31cm	6.5cm	8cm
Medium	33.5cm	6.5cm	10cm
Large	36.5cm	8cm	10cm
Extra Large	40cm	8cm	12cm



#### Headrest Components

#### All stems and stockets available in 1/2" or 15mm, 1/2" supplied as standard

#### **Mounting Type**













	0 0 1 0 1 0	, tranciore						
Options Available	Offset:	50/75mm	Options A	vailable	_		Size	Hole Pitch
Length:140/170/250/300mm	Length:	250mm	Length:	250mm	Part No.	Description	Small	50 & 75mm
Tube: 1/2"/15mm	Tube:	1/2"/15mm	Tube:	1/2"/15mm	C34/22	1/2" Collar	Medium	75 & 100mm
Type Hole/Ball End	Туре	Hole	Туре	Socket		15mm Collar	Large	100 & 125mm

#### Fabric

A range of Black fabrics are available and a range of colour Duratex fabrics. Black is available in Duratex, Velour, Spacer, Dartex and Leather. Duratex is available in Denim Blue, Red, Royal Blue, Pink and Purple.

